Is there FOG in FOOD waste?

Case Studies

Presented by:

Ken Loucks

IW Consulting Service, LLC Iwconsultingservice.com 888-615-5615

INTERCEPTOR WHISPERER FOG TRAINING INSTITUTE





AN AMERICAN NATIONAL STANDARD IAPMO/ANSI UPC 1 - 2018

UNIFORM PLUMBING CODE















A Member of the International Code Family

2018 Uniform Plumbing Code

1014.1.3 Food Waste Disposers and Dishwashers
No food waste disposer or dishwasher shall be
connected to or discharge into a grease interceptor.
Commercial food waste disposers shall be permitted to
discharge DIRECTLY into the building's drainage system.

Exception: Food waste disposers shall be permitted to discharge into grease interceptors that are designed to receive the discharge of food waste.

2018 International Plumbing Code


1003.3.2 Food waste disposer restriction.

A food waste disposer shall not discharge to a grease interceptor.

The question is:

Is there FOG in Food Waste?

POLLING QUESTION 1





COMMERCIAL FOOD WASTE DISPOSAL STUDY

New York City Department of Environmental Protection

WITH SUPPORT FROM

New York City Department of Sanitation New York City Economic Development Corporation Business Integrity Commission

Steven W. Lawitts, Acting Commissioner

December 31, 2008

FSE Sampling for FOG Loading

Category	No. of Samples	1664 Oil and Grease (g/kg food waste)
Colleges and Universities	15	14.83
Medical Facilities	32	1.03
Retail Food Establishments (supermarkets)	29	6.16
Restaurants and hotels	61	18.59
Other FSEs (caterers, shelters, non-public schools, and senior centers)	35	18.21

FSE Sampling for FOG Loading

Category	No. of Samples	1664 Oil and Grease (mg/L food waste)
Colleges and Universities	15	14830
Medical Facilities	32	1030
Retail Food Establishments (supermarkets)	29	6160
Restaurants and hotels	61	18590
Other FSEs (caterers, shelters, non-public schools, and senior centers)	35	18210




Hotel and Conference Center, Bismarck, ND

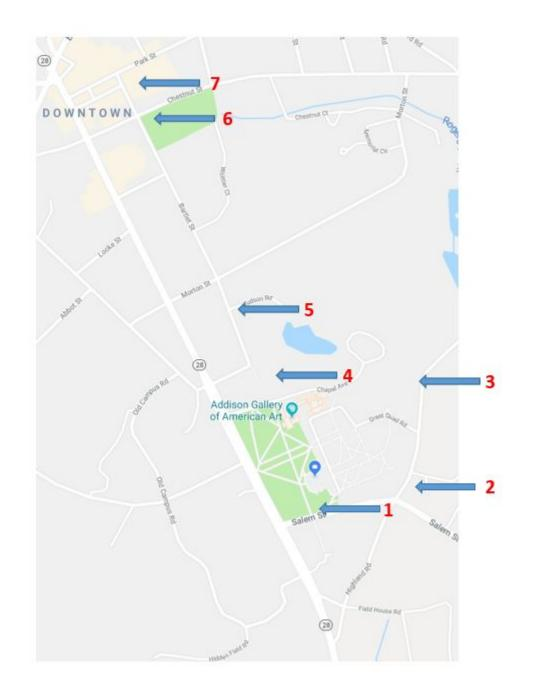








Private Secondary Education Facility, Andover, MA



Private Secondary Education Facility





































































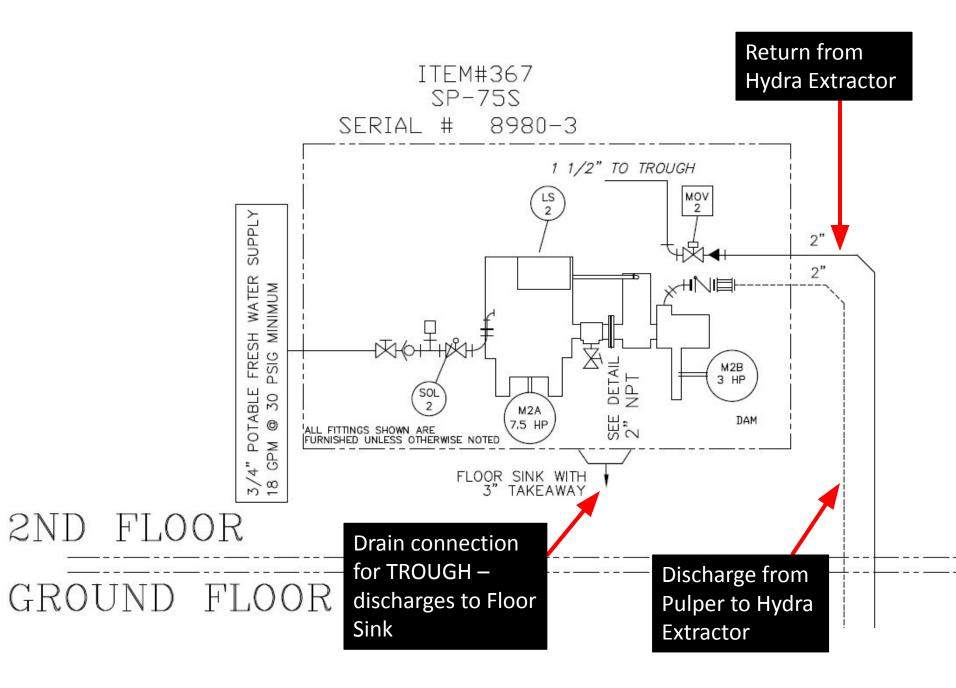




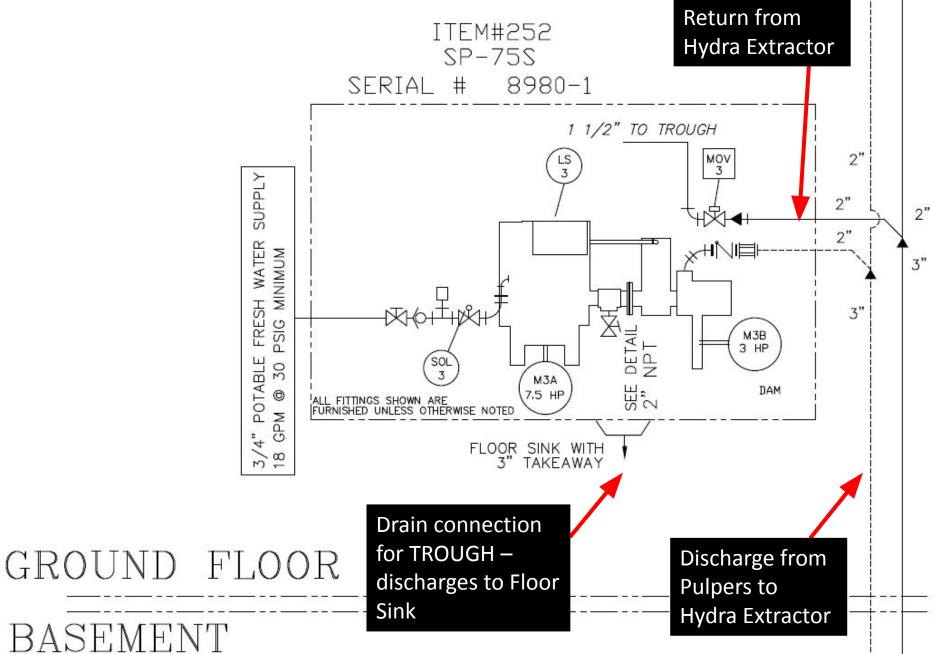




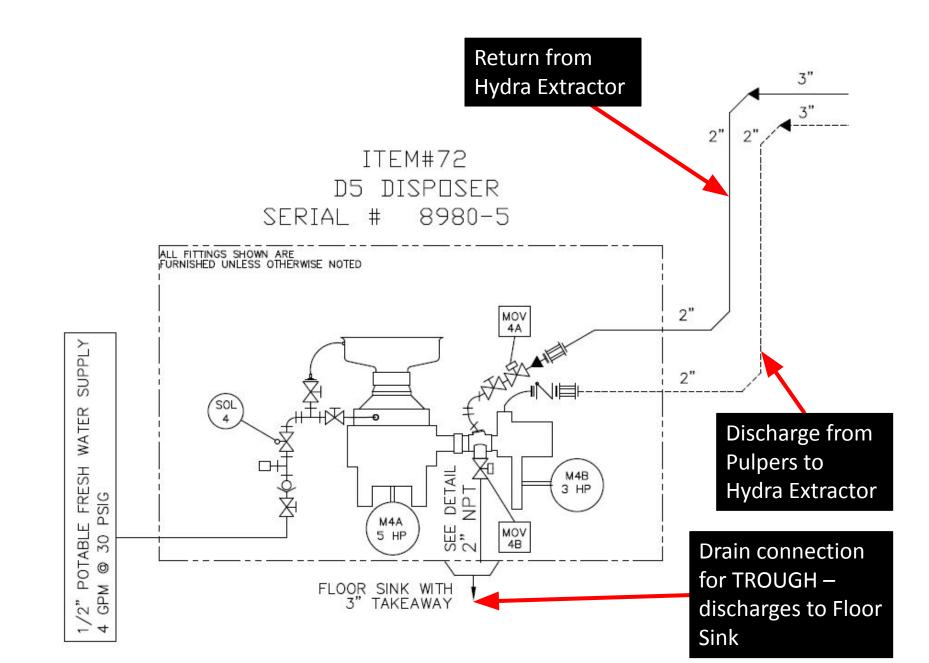


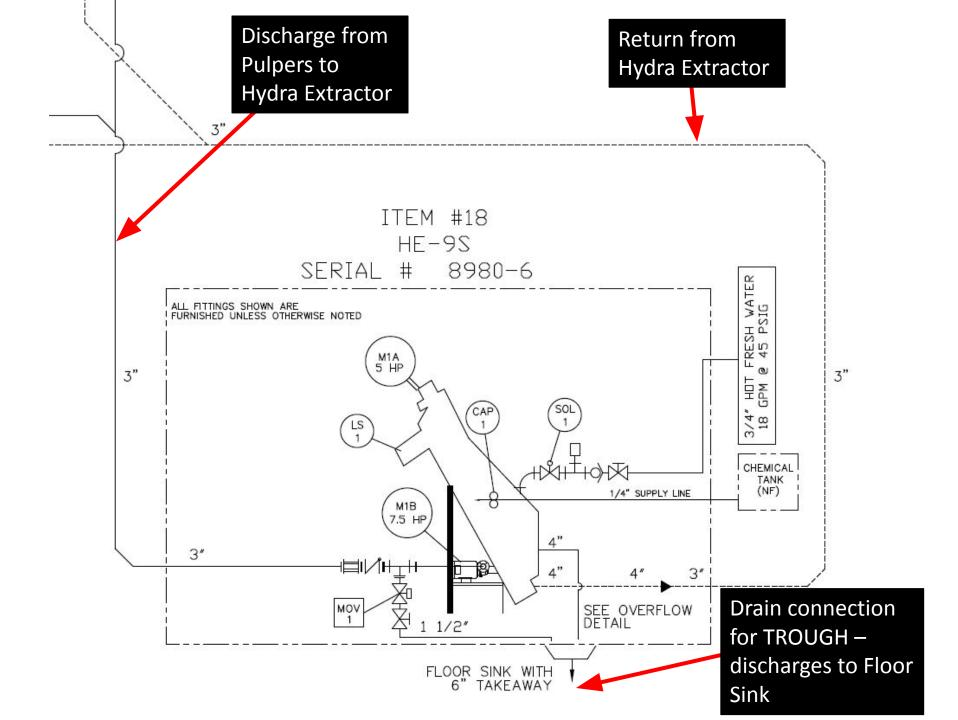


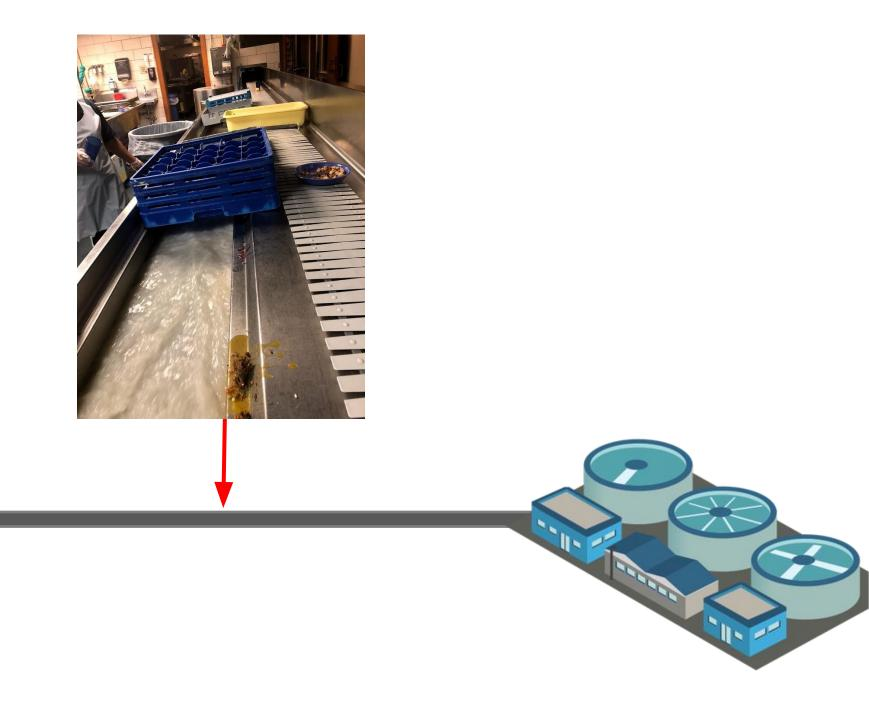
GROUND FLOOR



BASEMENT

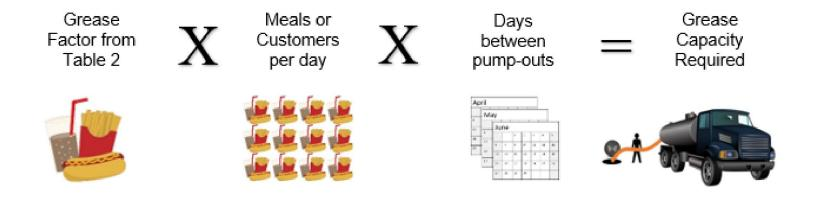






POLLING QUESTION 2

10-1	Table	2			2	
		without Fryer without _flatware	without fryer with flatware	with fryer without flatware	with fryer with flatware	
Type	Menu Grease Fac	tor-> A	В	C	D	
1	Bakery	0.025	0.0325	0.035	0.0455	
2	Bar and Grille	0.005	0.0065	0.025	0.0325	10 5
3	Barbeque	0.025	0.0325	0.035	0.0455	6 8
4	Breakfast Bar - Hotel	0.005	0.0065	0.025	0.0325	с 5
5	Buffet	0.035	0.0455	0.058	0.075	
6	Burger and fries, fast food	0.025	0.0325	0.035	0.0455	8 6
7	Cafeteria	0.025	0.0325	0.035	0.0455	
8	Caterer	0.005	0.0065	0.025	0.0325	
9	Chinese	0.035	0.0455	0.058	0.075	
10	Coffee shop	0.025	0.0325	0.035	0.0455	8
11	Convenience Store	0.005	0.0065	0.025	0.0325	ŝ
12	Deep fried Chicken / seafood	0.035	0.0455	0.058	0.075	5
13	Deli	0.005	0.0065	0.025	0.0325	
14	Family Restaurant	0.005	0.0065	0.025	0.0325	2 2
15	Frozen Yogurt	0.005	0.0065	0.025	0.0325	e e
16	Greek	0.005	0.0065	0.025	0.0325	5
17	Grocery Bakery	0.005	0.0065	0.025	0.0325	
18	Grocery Deli	0.025	0.0325	0.035	0.0455	2
19	Grocery Meat Department	0.025	0.0325	0.035	0.0455	i S
20	Ice Cream	0.025	0.0325	0.035	0.0455	5
21	Indian	0.005	0.0065	0.025	0.0325	
22	Italian	0.025	0.0325	0.035	0.0455	2 2
23	Mexican, fast food	0.025	0.0325	0.035	0.0455	
24	Mexican, full fare	0.035	0.0455	0.058	0.075	
25	Pizza	0.025	0.0325	0.035	0.0455	
26	Religious Institution	0.005	0.0065	0.025	0.0325	
27	Sandwich shop	0.005	0.0065	0.025	0.0325	2
28	Snack Bar	0.005	0.0065	0.025	0.0325	
29	Steak and seafood	0.035	0.0455	0.058	0.075	č.
30	Sushi	0.005	0.0065	0.025	0.0325	



0.0455 x 3571 x 1 = 0.0455 x 3571 x 30 = 0.0455 x 3571 x 90 = 0.0455 x 3571 x 360 = 162 pounds of grease per day 4,860 pounds of grease per month 14,580 pounds of grease per quarter 58,320 pounds of grease per year



3 per week 12 per month 48 per quarter 144 per year

Category	No. of Samples	1664 Oil and Grease (mg/L food waste)
Colleges and Universities	15	14830
Medical Facilities	32	1030
Retail Food Establishments (supermarkets)	29	6160
Restaurants and hotels	61	18590
Other FSEs (caterers, shelters, <u>non-public</u> <u>schools</u> , and senior centers)	35	18210

11,200 gallons DAILY water usage, estimated 10% through SOMAT system

18,210 mg/L = 0.151 lbs/gallon

0.151 x (11200 x 10%) x 1 = 169 pounds of grease per day 0.151 x (11200 x 10%) x 30 = 5,070 pounds of grease per month 0.151 x (11200 x 10%) x 90 = 15,210 pounds of grease per quarter 0.151 x (11200 x 10%) x 360 = 60,840 pounds of grease per year





Thermaco Big-Dipper W-750-IS, 75 gpm AGRD 55-gallon drum emptied every 2 weeks 55 gallons x 7.3 lbs/gallon = 400 lbs grease

26 (every 2 weeks) x 400 = 10,400 lbs captured annually

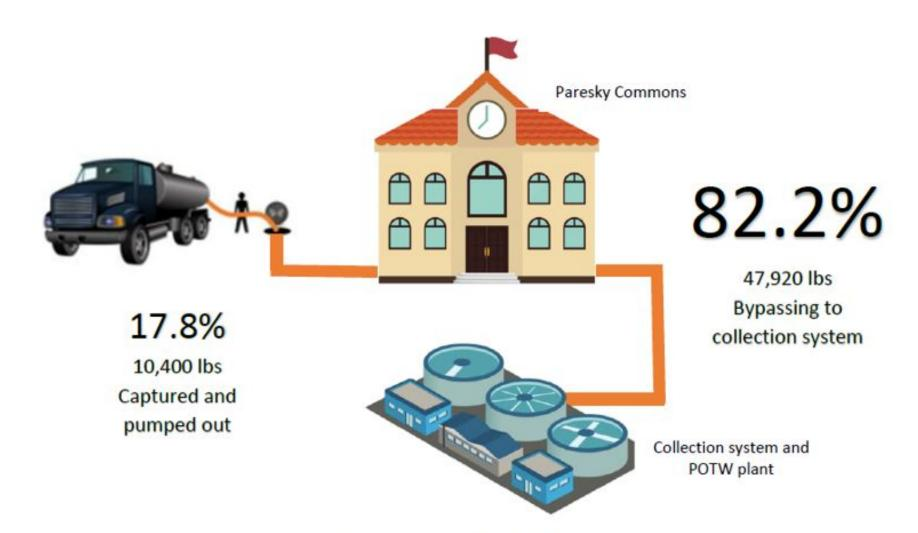


Figure 2: Percentage of Illicit FOG Discharges

Is there FOG in Food Waste?

YES!

Questions?

Presented by:

Ken Loucks

IW Consulting Service, LLC <u>Iwconsultingservice.com</u> 888-615-5615

INTERCEPTOR WHISPERER FOG TRAINING INSTITUTE



